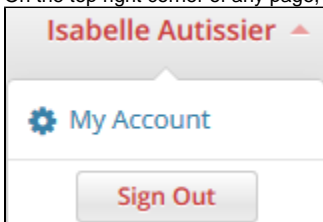


Changing the Color Scheme in Registration

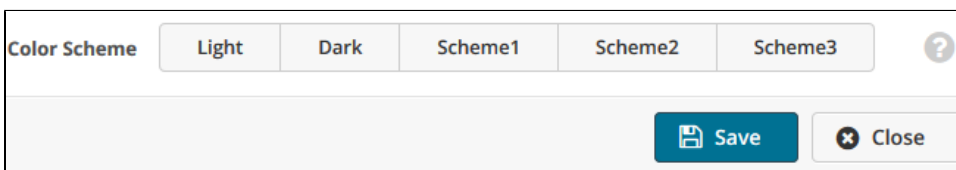
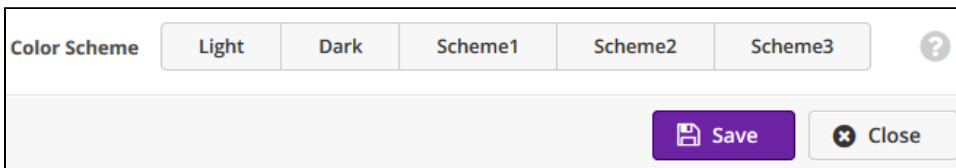
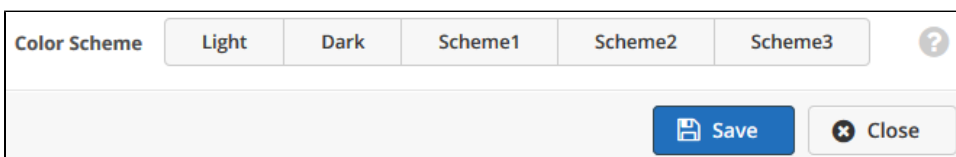
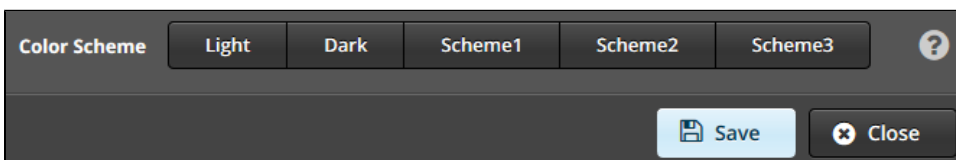
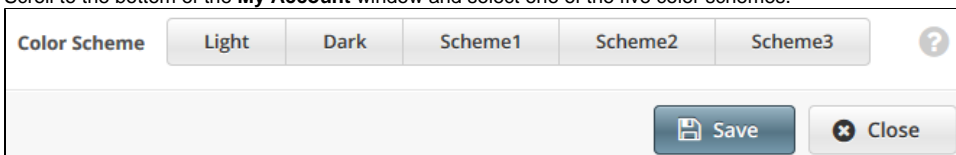
You can choose a site-wide color scheme to suit your preferences.

How to Change the Color Scheme

1. Visit the CTRP Registration home page at <https://trials.nci.nih.gov>.
2. Log in using your CTRP account and navigate to the CTRP Registration application.
3. On the top right corner of any page, click **(User Name) > My Account**.



4. Scroll to the bottom of the **My Account** window and select one of the five color schemes.



5. Click **Save**.